





COVID-19 CONCERNS ONLINE SURVEY OF MISSISSIPPI BUSINESS COMMUNITY CONDUCTED IN COLLABORATION BY MEC, MEDC & MMA

Excerpted Report Date April 30, 2020

Godwin.





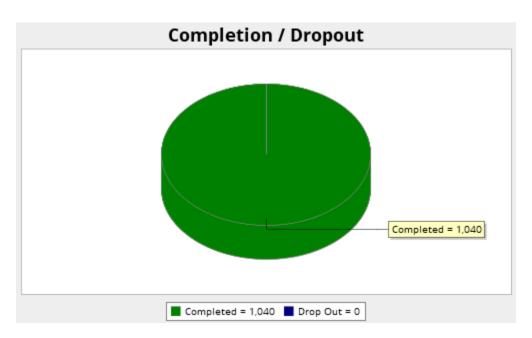


Survey Overview

Online survey deployed by Godwin Research on **Wednesday, April 22**, **closing Friday, April 24** @ 5 p.m. Emailed to members of MEC, MMA and MEDC (representative of diverse business sectors and interests) to gain insight into statewide across a broad base of community leaders and employers, large and small.

- Tremendous response rate in 72 hours
- 1,040 completed surveys representing concerns and interests of decision-makers of diverse businesses statewide
 - 2,667 viewed survey 39% completing survey in 72 hours

Note: Participants were not required to complete every Question to continue with survey. Completed totals numbers do vary, with results remaining at a very high degree of confidence.



		tarted Completed	Completion	Drop Out (After	Average Time to Complete
			Rate	Starting)	Survey
	1040	1040	100%	0	10 minutes

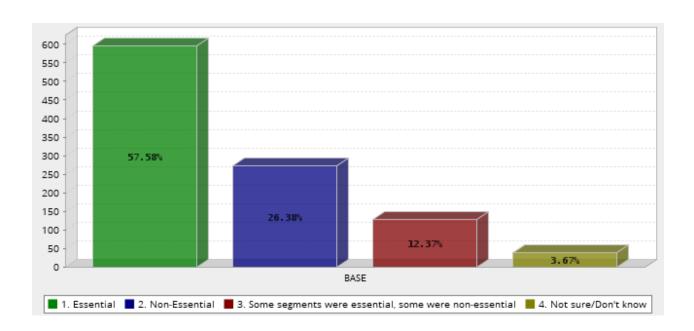








Q1. During the COVID-19 lock-down period, was your organization designated as: (Multiple choice)



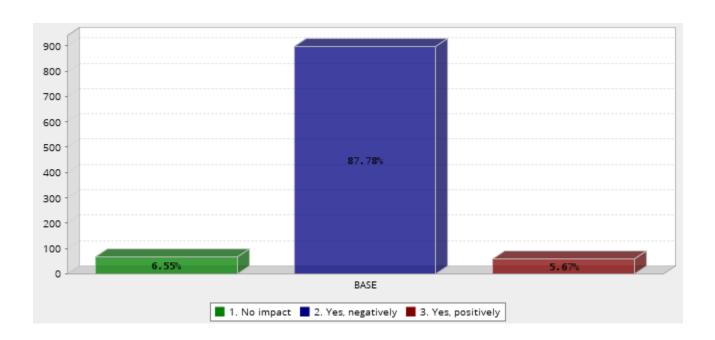
	Answer	Count	Percent
1.	Essential	596	57.58%
2.	Non-Essential	273	26.38%
3.	Some segments were essential, some were non-essential	128	12.37%
4.	Not sure/Don't know	38	3.67%
	Total	1035	100%
	Confidence Interval @ 95%: [1.570 - 1.672]		







Q2. Has the recent outbreak of the coronavirus (COVID-19) directly impacted your organization? (Multiple choice)



	Answer	Count	Percent
1.	No impact	67	6.55%
2.	Yes, negatively	898	87.78%
3.	Yes, positively	58	5.67%
	Total	1023	100%
	Confidence Interval @ 95%: [1.970 - 2.013]		

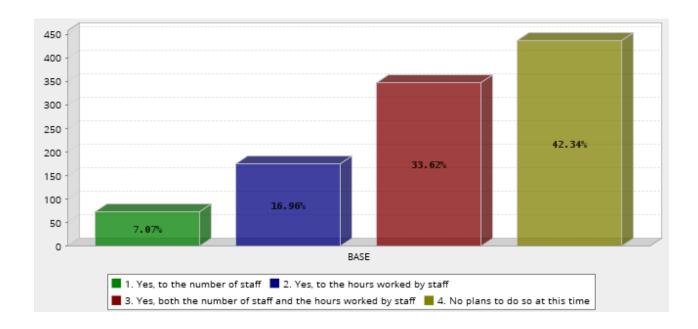








Q3. Are you currently reducing or planning to reduce staff and/or hours? (Multiple choice)



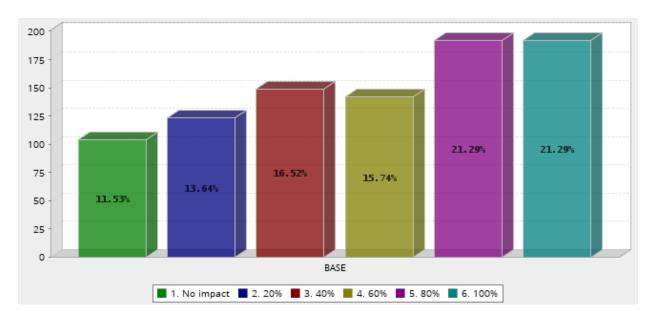
	Answer	Count	Percent
1.	Yes, to the number of staff	73	7.07%
2.	Yes, to the hours worked by staff	175	16.96%
3.	Yes, both the number of staff and the hours worked by staff	347	33.62%
4.	No plans to do so at this time	437	42.34%
	Total	1032	100%
	Confidence Interval @ 95%: [3.056 - 3.169]		







Q4. Please indicate the impact COVID-19 has had on your organization's current revenue.



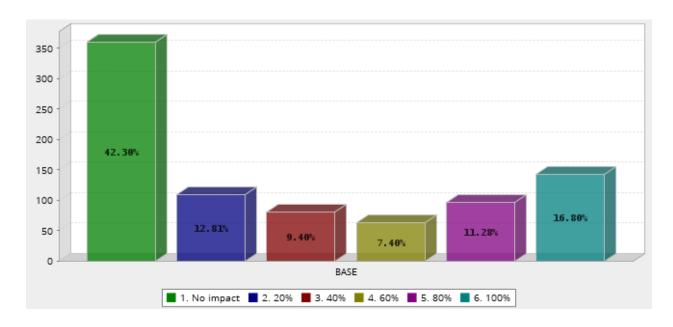
	Answer	Count	Percent
1.	No impact	104	11.53%
2.	20%	123	13.64%
3.	40%	149	16.52%
4.	60%	142	15.74%
5.	80%	192	21.29%
6.	100%	192	21.29%
	Total	902	100%
	Confidence Interval @ 95%: [3.746 - 3.964]		







Q5. Please indicate the impact COVID-19 has had on your organization's current employment.



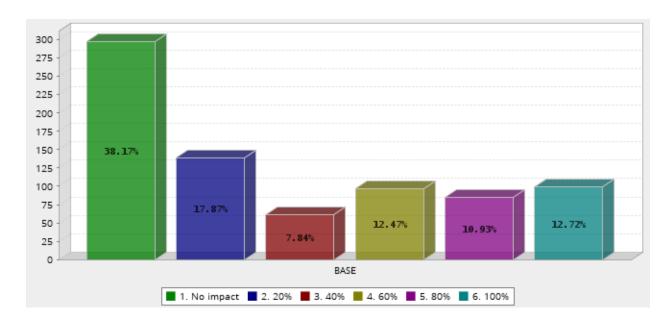
	Answer	Count	Percent
1.	No impact	360	42.30%
2.	20%	109	12.81%
3.	40%	80	9.40%
4.	60%	63	7.40%
5.	80%	96	11.28%
6.	100%	143	16.80%
	Total	851	100%
	Confidence Interval @ 95%: [2.698 - 2.961]		







Q6. Please indicate the impact you estimate COVID-19 will have on your organization's employment over the next 30-60 days.



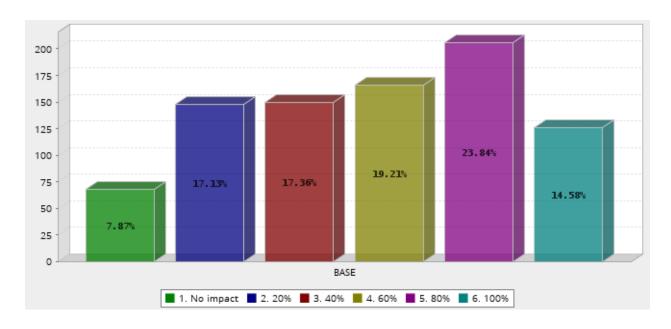
	Answer	Count	Percent
1.	No impact	297	38.17%
2.	20%	139	17.87%
3.	40%	61	7.84%
4.	60%	97	12.47%
5.	80%	85	10.93%
6.	100%	99	12.72%
	Total	778	100%
	Confidence Interval @ 95%: [2.654 - 2.912]		







Q7. Please indicate the impact you estimate COVID-19 will have on your organization's revenue over the next 30 to 60 days.



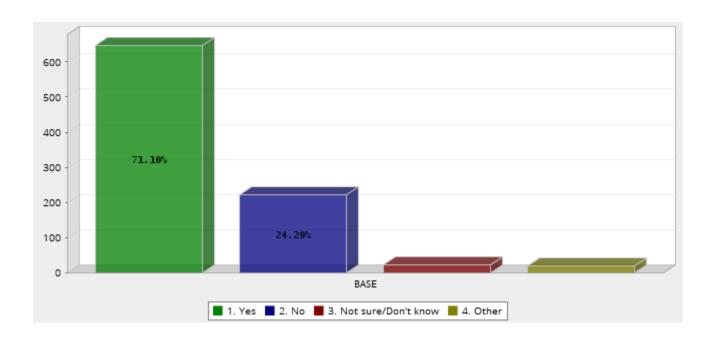
	Answer	Count	Percent
1.	No impact	68	7.87%
2.	20%	148	17.13%
3.	40%	150	17.36%
4.	60%	166	19.21%
5.	80%	206	23.84%
6.	100%	126	14.58%
	Total	864	100%
	Confidence Interval @ 95%: [3.676 - 3.880]		







Q8. Has your organization placed any restrictions on your employees entering the workplace? (Multiple choice)



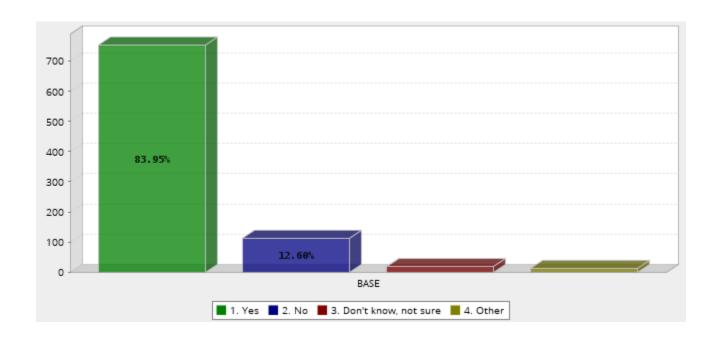
	Answer	Count	Percent
1.	Yes	647	71.10%
2.	No	221	24.29%
3.	Not sure/Don't know	23	2.53%
4.	Other	19	2.09%
	Total	910	100%
	Confidence Interval @ 95%: [1.315 - 1.397]		







Q9. Has your organization placed any restrictions on any non-employees entering your place of business or facilities? (Multiple choice)



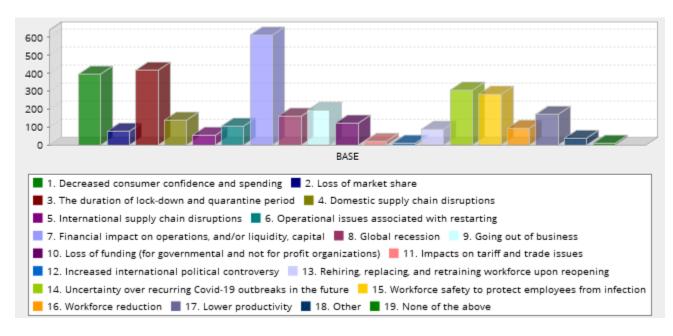
	Answer	Count	Percent
1.	Yes	753	83.95%
2.	No	113	12.60%
3.	Don't know, not sure	18	2.01%
4.	Other	13	1.45%
	Total	897	100%
	Confidence Interval @ 95%: [1.174 - 1.245]		







Q10. Please select your organization's top three concerns regarding the impact of COVID-19. (Multiple choice, up to three selections)



	Answer	Count	Percent
1.	Decreased consumer confidence and spending	394	12.00%
2.	Loss of market share	77	2.35%
3.	The duration of lock-down and quarantine period	415	12.64%
4.	Domestic supply chain disruptions	139	4.23%
5.	International supply chain disruptions	54	1.64%
6.	Operational issues associated with restarting	105	3.20%
7.	Financial impact on operations, and/or liquidity, capital	613	18.67%
8.	Global recession	162	4.93%
9.	Going out of business	193	5.88%
10.	Loss of funding (for governmental and not for profit organizations)	123	3.75%
11.	Impacts on tariff and trade issues	18	0.55%
12.	Increased international political controversy	11	0.34%
13.	Rehiring, replacing, and retraining workforce upon reopening	86	2.62%
14.	Uncertainty over recurring Covid-19 outbreaks in the future	306	9.32%
15.	Workforce safety to protect employees from infection	281	8.56%
16.	Workforce reduction	92	2.80%
17.	Lower productivity	169	5.15%
18.	Other	35	1.07%
19.	None of the above	10	0.30%
	Total	3283	100%
	Confidence Interval @ 95%: [8.021 - 8.376]		





Loss of market share

International supply chain disruptions





Q10. Consolidated Responses – Top Three Concerns for impact of COVID-19.

Business Financial, Market Concerns Financial impact on operations, and/or liquidity, capital Going out of business Lower productivity Domestic supply chain disruption Loss of funding (governmental and non-profit organizations) Operational issues associated with restarting

COVID-19 Concerns 21.96%

The duration of lock-down and quarantine period Uncertainty over recurring Covid-19 outbreaks in the future

Workforce Concerns 13.98%

Workforce safety to protect employees from infection Workforce reduction concerns Rehiring, replacing, and retraining workforce upon reopening

Consumer Concern 12%

Decreased consumer confidence and spending

Global Concerns 5.82%

Global recession Impacts on tariff and trade issues Increased international political controversy









Order of Concerns (by respondent %)

- 1. Financial impact on operations, and/or liquidity, capital
- 2. The duration of lock-down and quarantine period
- 3. Decreased consumer confidence and spending
- 4. Uncertainty over recurring Covid-19 outbreaks in the future
- 5. Workforce safety to protect employees from infection
- 6. Going out of business
- 7. Lower productivity
- 8. Global recession
- 9. Domestic supply chain disruption
- 10. Loss of funding (governmental and non-profit organizations)
- 11. Operational issues associated with restarting
- 12. Workforce reduction concerns
- 13. Rehiring, replacing, and retraining workforce upon reopening
- 14. Loss of market share
- 15. International supply chain disruptions
- 16. Impacts on tariff and trade issues
- 17. Increased international political controversy

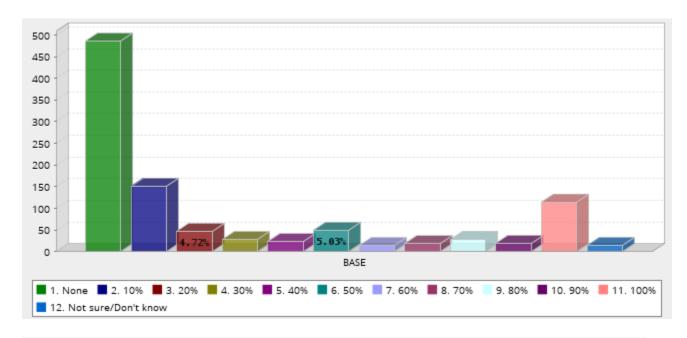
Godwin.







Q11. Estimate the percentage of your organization's employees who are able to work remotely. (Select from drop-down list)



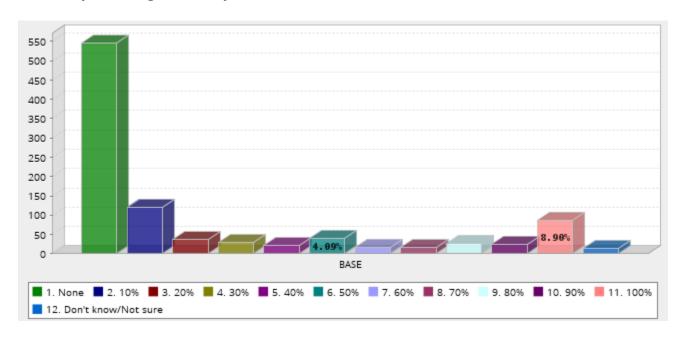
	Answer	Count	Percent
1.	None	486	48.84%
2.	10%	152	15.28%
3.	20%	47	4.72%
4.	30%	28	2.81%
5.	40%	23	2.31%
6.	50%	50	5.03%
7.	60%	14	1.41%
8.	70%	18	1.81%
9.	80%	28	2.81%
10.	90%	19	1.91%
11.	100%	115	11.56%
12.	Not sure/Don't know	15	1.51%
	Total	995	100%
	Confidence Interval @ 95%: [3.376 - 3.834]		







Q12. Estimate the percentage of your organization's employees that are currently working remotely. (Select from drop-down list)



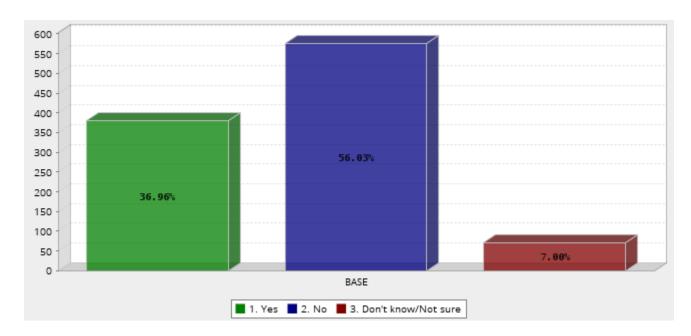
	Answer	Count	Percent
1.	None	546	55.83%
2.	10%	121	12.37%
3.	20%	36	3.68%
4.	30%	29	2.97%
5.	40%	21	2.15%
6.	50%	40	4.09%
7.	60%	17	1.74%
8.	70%	16	1.64%
9.	80%	26	2.66%
10.	90%	25	2.56%
11.	100%	87	8.90%
12.	Don't know/Not sure	14	1.43%
	Total	978	100%
	Confidence Interval @ 95%: [3.064 - 3.507]		







Q13. Has your organization or business received any benefits from the initial wave of federal assistance programs? Please exclude the \$1,200 stimulus check benefit. (Multiple Choice)



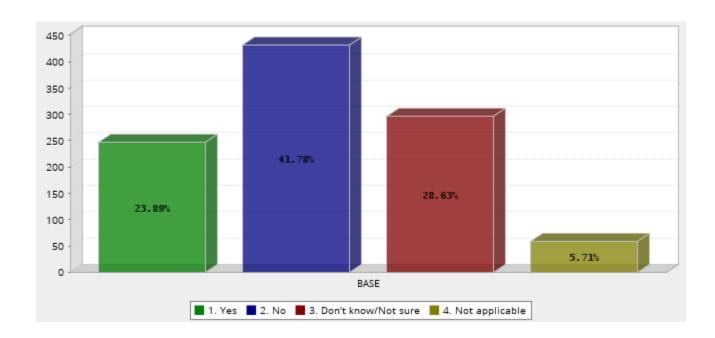
	Answer	Count	Percent
1.	Yes	380	36.96%
2.	No	576	56.03%
3.	Don't know/Not sure	72	7.00%
	Total	1028	100%
	Confidence Interval @ 95%: [1.664 - 1.737]		







Q14. Will you need support or advice before applying for any federal business support programs? (Multiple choice)



	Answer	Count	Percent
1.	Yes	247	23.89%
2.	No	432	41.78%
3.	Don't know/Not sure	296	28.63%
4.	Not applicable	59	5.71%
	Total	1034	100%
	Confidence Interval @ 95%: [2.110 - 2.214]		







Q15 – Q17: CONDENSED FOR BREVITY OF OPEN-ENDED QUESTIONS

Q15. What assistance or resources would be helpful to your organization to recover from COVID-19. For example, business loans and grants, opportunities to defer payments, support for employees? (Open ended)

- Loans, PPP
- Grants instead of taking on any additional debt
- Payment deferment overall, with rent and utilities specifically mentioned
- Some identified changes to payroll and other taxes would be beneficial
- Employee support
- Extension of PPP, availability of childcare allowing employees to return to work, availability of PPE, family assistance and training opportunities
- Action to allow economy to reopen/get people (especially small business) back to work

Q16. What are the top three things your business will have to do to recover from COVID-19?

- Expense reduction, secure loans, grants, new capital
- Increase sales, rebuild market share; reengage with consumers/clients, restore their confidence
- Employee topics-rehire, retention, safe work environment (with concerns about liability)

Q17. What are the top three things the State of Mississippi can do to help your business recover from COVID-19?

Responses to this varied, more so than in previous questions. Themes include:

- Money from grants, access to forgiven or low-interest business loans, payment deferral (rent, utilities, loans specified)
- Tax payment deferral
- Need assured access to PPE for businesses, yet concerned about risk for liability/lawsuits by providing PPE, but possibly someone may still become infected
- Need for better informational resources to help given rapidly changing stimulus, sheltering and infection control opportunities and directions
- Need for improved responsiveness by state agencies

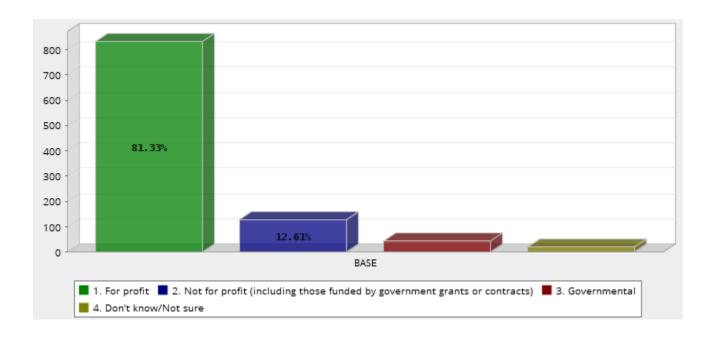








Q18. Which ownership type best describes your organization? (Multiple choice)



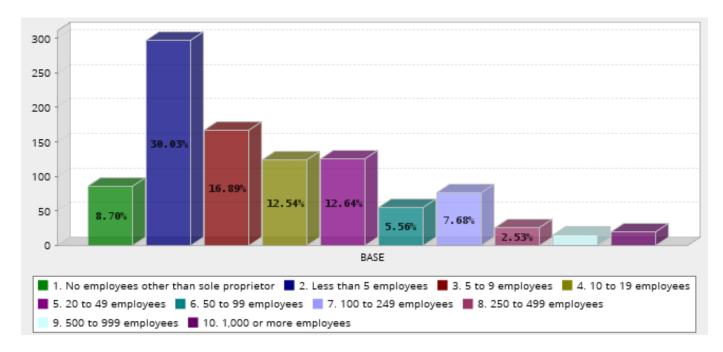
	Answer	Count	Percent
1.	For profit	832	81.33%
2.	Not for profit (including those funded by government grants or contracts)	129	12.61%
3.	Governmental	43	4.20%
4.	Don't know/Not sure	19	1.86%
	Total	1023	100%
	Confidence Interval @ 95%: [1.228 - 1.304]		







Q19. In February of 2020, what was your organization's total monthly employment at your main location? (Select from drop-down list)



	Answer	Count	Percent
1.	No employees other than sole proprietor	86	8.70%
2.	Less than 5 employees	297	30.03%
3.	5 to 9 employees	167	16.89%
4.	10 to 19 employees	124	12.54%
5.	20 to 49 employees	125	12.64%
6.	50 to 99 employees	55	5.56%
7.	100 to 249 employees	76	7.68%
8.	250 to 499 employees	25	2.53%
9.	500 to 999 employees	15	1.52%
10.	1,000 or more employees	19	1.92%
	Total	989	100%
	Confidence Interval @ 95%: [3.596 - 3.864]		

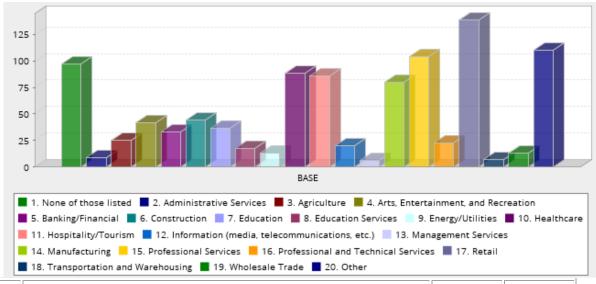








Q20. Please indicate the primary operating sector for your organization.



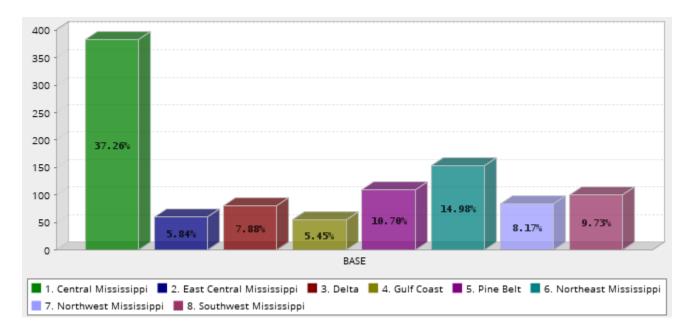
	Answer	Count	Percent
1.	None of those listed	97	9.77%
2.	Administrative Services	9	0.91%
3.	Agriculture	25	2.52%
4.	Arts, Entertainment, and Recreation	42	4.23%
5.	Banking/Financial	33	3.32%
6.	Construction	44	4.43%
7.	Education	37	3.73%
8.	Education Services	18	1.81%
9.	Energy/Utilities	13	1.31%
10.	Healthcare	88	8.86%
11.	Hospitality/Tourism	86	8.66%
12.	Information (media, telecommunications, etc.)	20	2.01%
13.	Management Services	6	0.60%
14.	Manufacturing	80	8.06%
15.	Professional Services	104	10.47%
16.	Professional and Technical Services	23	2.32%
17.	Retail	138	13.90%
18.	Transportation and Warehousing	7	0.70%
19.	Wholesale Trade	13	1.31%
20.	Other	110	11.08%
	Total	993	100%
	Confidence Interval @ 95%: [11.129 - 11.868]		







Q21. Please indicate the location of your primary operation. (Multiple choice)



	Answer	Count	Percent
1.	Central Mississippi	383	37.26%
2.	East Central Mississippi	60	5.84%
3.	Delta	81	7.88%
4.	Gulf Coast	56	5.45%
5.	Pine Belt	110	10.70%
6.	Northeast Mississippi	154	14.98%
7.	Northwest Mississippi	84	8.17%
8.	Southwest Mississippi	100	9.73%
	Total	1028	100%
	Confidence Interval @ 95%: 3.571 - 3.885]		